# Victorian Population Health Survey 2008 Ararat Rural City

Selected findings



The Rural City of Ararat lies within the Grampians Victorian health region and is part of the Grampians Pyrenees Primary Care Partnership. Ararat is located 200km West of Melbourne and as of June 30 2007, had a population of 11,681<sup>-1</sup> with adults comprising 77.4% of the population, compared with 77.1% for Victoria<sup>2</sup>. More than four out of ten residents (44.3%) were aged 50 years or older, compared with 30.9% for Victoria. There was a greater percentage (42.5%) of low income households (combined annual income of less than \$33,500) compared with 30.6% for Victoria<sup>3</sup>. Life Expectancy at birth in 2006 was 83.2 years for females and 78.0 years for males, which was similar<sup>4</sup> to the Victorian figure of 84.3 years and 80.0 years respectively<sup>5</sup>.

The Victorian Population Health Survey is an annual state-wide survey that the Department of Health undertakes to collect information on the health of the adult Victorian population (18 years or older). This is the first time that the sample size has been expanded to allow detailed analysis at the local government area level.

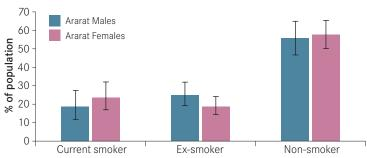
This fact sheet presents major findings from the 2008 survey. For more information see:

#### www.health.vic.gov.au/healthstatus/vphs.htm

#### **Smoking status**

Current smokers are defined as those who smoke daily or occasionally. Smoking patterns between the Rural City of Ararat and Victoria were similar<sup>6</sup>. In 2008, 18.8% of males and 23.6% of females in the Rural City of Ararat were classified as current smokers compared with 21.4% and 16.9% respectively for Victoria.

#### Smoking status, 2008

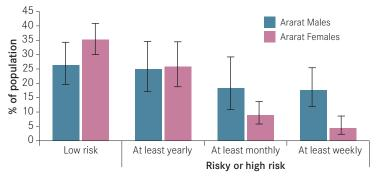


#### Alcohol consumption<sup>7</sup>

The *Australian Alcohol Guidelines*<sup>8</sup> specify the risks of short and long-term alcohol-related harm by level of alcohol consumption in males and females.

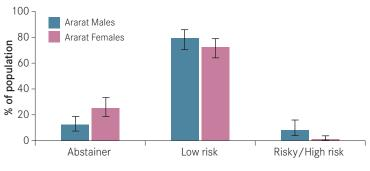
The patterns of alcohol consumption were similar between the Rural City of Ararat and Victoria for both males and females. However, the percentage of males in the Rural City of Ararat who consumed alcohol at least weekly at a risky or high risk level for short-term harm (17.6%) was higher compared with females in the Rural City of Ararat (4.4%).

## Percentage of persons at short-term risk of alcohol-related harm, 2008



Note: abstainers are not included in the assessment of short-term risk levels.

Percentage of persons at long-term risk of alcohol-related harm, 2008



A Victorian Government initiative

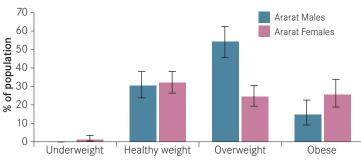


## Overweight and obesity

Being overweight or obese is an important risk factor for developing type 2 diabetes, cardiovascular disease, hypertension, certain cancers, sleep apnoea and osteoarthritis. It is typically measured by calculating a person's Body Mass Index (BMI), which is their weight in relation to their height<sup>9</sup>.

In 2008, 54.3% of males in the Rural City of Ararat were overweight, higher than Victorian males (39.9%) whilst 14.7% of males in the Rural City of Ararat were obese, similar to Victorian males (17.3%). Almost one in four females in the Rural City of Ararat (24.5%) were overweight, similar to Victorian females (24.2%), however 25.7% of females in the Rural City of Ararat were obese, higher than Victorian females (16.1%). Males in the Rural City of Ararat were also more likely to be overweight compared with females in the Rural City of Ararat.

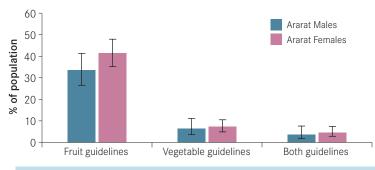
### Percentage of overweight and obesity in adults, 2008



### Nutrition

In 2008, females in the Rural City of Ararat were less likely to meet the dietary guidelines<sup>10</sup> for consumption of fruit (41.4%), and combined fruit and vegetables (4.6%) compared with Victorian females (53.5% and 8.0% respectively). Less than one in ten males in the Rural City of Ararat (6.4%) met the dietary guidelines for vegetable consumption, whilst 33.5% of males in the Rural City of Ararat met the dietary guidelines for fruit consumption, similar to Victorian males (5.0% and 41.0% respectively).

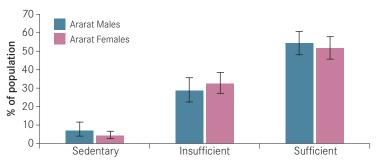
## Percentage of adults who met guidelines for the number of serves of fruit and/or vegetables per day, 2008



## **Physical Activity**

In 2008, 54.3% of males in the Rural City of Ararat met the physical activity guidelines<sup>11</sup>, similar to Victorian males (61.0%). However, 51.7% of females in the Rural City of Ararat met the physical activity guidelines, lower than Victorian females (59.7%).

#### Levels of physical activity, 2008

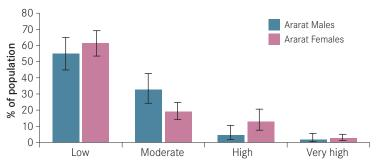


## **Psychological distress**

Poor mental health is a significant risk factor for poor health outcomes. The Kessler 10 (K10) scale is a set of ten questions designed to categorise the level of psychological distress over a four week period.

In 2008, 61.4% of females in the Rural City of Ararat were classified as having a low level of psychological distress, similar to Victorian females (59.7%). However the percentage of males in the Rural City of Ararat classified as having a low level of psychological distress (54.9%) was lower than Victorian males (65.3%). Almost one in three males in the Rural City of Ararat (32.8%) were classified as having a moderate level of psychological distress, higher than Victorian males (21.5%).

### Levels of psychological distress, 2008



For more information please refer to the full report of the 2008 Victorian Population Health Survey at www.health.vic.gov/healthstatus/vphs.htm

- 1. Service Planning, Department of Health (DH).
- 2. ABS (Australian Bureau of Statistics), 2007.
- 3. ABS, 2006 national census.
- 4. LGA estimates are considered to be higher or lower than the Victorian estimate based on statistical significance, determined by comparing the 95% confidence intervals (CI) between estimates. Where the 95% CI of estimates do not overlap there is strong evidence that the estimates are different. Where they overlap, the estimates are deemed to be similar.
- 5. Health Intelligence Unit, DH.

- 6. The LGA estimates are age-adjusted to the 2006 Victorian population.
- 7. The 2008 VPHS survey questions on alcohol consumption captured the risks of alcohol-relatedharm based on the current 2001 Australian Alcohol Guidelines. New guidelines were released in March 2009 and will be reflected in the 2009 VPHS.
- 8. NHMRC (National Health and Medical Research Council) 2001.
- BMI Reference: WHO 2000, Obesity: Preventing and Managing the Global Epidemic, WHO Technical Report Series 894, World Health Organisation (WHO), Geneva.
- 10. The **Dietary Guidelines for Australian Adults** recommend five serves of vegetables and two serves of fruit daily for adults, aged 19 years and older, to ensure a healthy diet. NHMRC 2003. For persons aged 12 to 18 years, the recommendations are for three serves of vegetables and three serves of fruit.
- 11. The National Physical Activity Guidelines for Australians recommend at least 30 minutes of moderate intensity activity on most, preferably all days in persons aged 19 years and over. DoHAC (Department of Health and Aged Care) 1999, Canberra.



Authorised by Victorian Government, 50 Lonsdale Street, Melbourne. Printed on sustainable paper by [insert printer's details here]. December 2009