## Victorian Population Health Survey 2008

# **Buloke Shire**

Selected findings



Buloke Shire lies within the Loddon Mallee Victorian health region and is part of the Southern Mallee Primary Care Partnership.

Buloke is located 280km North-West of Melbourne and as of June 30 2007 had a population of 7,062¹ with adults comprising 77.7% of the population, compared with 77.1% for Victoria². More than four out of ten residents (42.2%) were aged 50 years or older compared with 30.9% for Victoria. There was a greater percentage (50.9%) of low income households (combined annual income of less than \$33,500) compared with 30.6% for Victoria³. Life Expectancy at birth in 2006 was 82.1 years for females and 77.4 years for males, which was similar⁴ to the Victorian figure of 84.3 and 80.0 years respectively⁵.

The Victorian Population Health Survey is an annual state-wide survey that the Department of Health undertakes to collect information on the health of the adult Victorian population (18 years or older). This is the first time that the sample size has been expanded to allow detailed analysis at the local government area level.

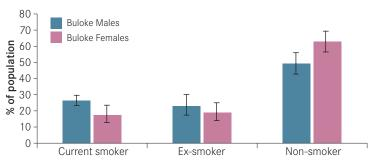
This fact sheet presents major findings from the 2008 survey. For more information see:

www.health.vic.gov.au/healthstatus/vphs.htm

#### **Smoking status**

Current smokers are defined as those who smoke daily or occasionally. In 2008, female smoking patterns between the Shire (17.5%) and Victoria (16.9%) were similar<sup>6</sup>. However, 26.4% of males in the Shire were classified as current smokers, higher than Victorian males (21.4%).

### Smoking status, 2008

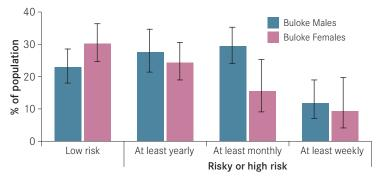


### Alcohol consumption7

The Australian Alcohol Guidelines<sup>®</sup> specify the risks of short and long-term alcohol-related harm by level of alcohol consumption in males and females.

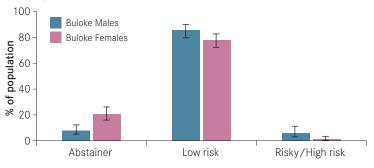
In 2008, the percentage of males in the Shire who consumed alcohol at least monthly at a risky or high risk level for short-term harm (29.4%) was higher than Victorian males (15.8%). Males in the Shire were less likely to abstain from alcohol (8.1%) compared with females in the Shire (20.6%). More than one in five males(22.9%) and 30.2% of females in the Shire consumed alcohol at a low risk level for short-term harm, lower than Victorian males and females (33.3% and 39.2% respectively).

# Percentage of persons at short-term risk of alcohol-related harm, 2008



Note: abstainers are not included in the assessment of short-term risk levels.

## Percentage of persons at long-term risk of alcohol-related harm, 2008

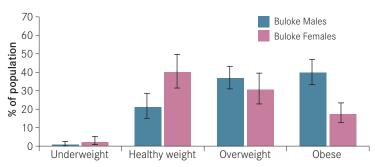


#### Overweight and obesity

Being overweight or obese is an important risk factor for developing type 2 diabetes, cardiovascular disease, hypertension, certain cancers, sleep apnoea and osteoarthritis. It is typically measured by calculating a person's Body Mass Index (BMI), which is their weight in relation to their height.

In 2008, 36.9% of males in the Buloke Shire were overweight, similar to Victorian males (39.9%), whilst 39.9% of males in the Shire were obese, higher than Victorian males (17.3%). Approximately three in ten (30.5%) females in the Shire were overweight, whilst 17.4% were obese, similar to Victorian females (24.2% and 16.1% respectively). Males in the Shire were also more likely to be obese compared with females in the Shire.

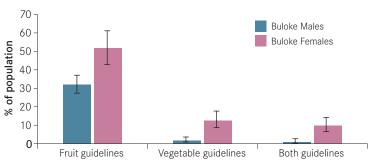
#### Percentage of overweight and obesity in adults, 2008



#### **Nutrition**

In 2008, males in the Shire were less likely to meet the dietary guidelines<sup>10</sup> for vegetable consumption (1.8%) and fruit consumption (32.0%), compared with Victorian males (5.0% and 41.0%respectively). One in eight females in the Shire (12.5%) met the dietary guidelines for vegetable consumption, whilst 51.9% met the dietary guidelines for fruit consumption, similar to Victorian females (10.7% and 53.5% respectively). Females in the Shire were also more likely to meet the dietary guidelines for consumption of fruit, vegetables and combined fruit and vegetables compared with males in the Shire.

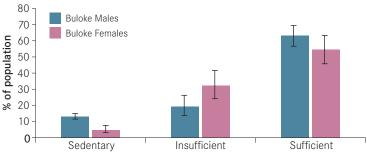
## Percentage of adults who met guidelines for the number of serves of fruit and/or vegetables per day, 2008



### **Physical Activity**

In 2008, 63.2% of males and 54.7% of females in the Shire met the physical activity guidelines<sup>11</sup>, similar to Victorian males and females (61.0% and 59.7% respectively). However, the percentage of males in the Shire classified as sedentary (13.2%) was higher than Victorian males (5.1%) and higher than females in the Shire (4.9%).

#### Levels of physical activity, 2008

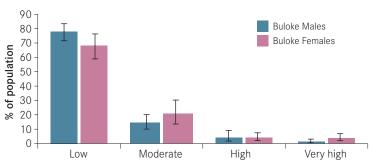


## **Psychological distress**

Poor mental health is a significant risk factor for poor health outcomes. The Kessler 10 (K10) scale is a set of ten questions designed to categorise the level of psychological distress over a four week period.

In 2008, 68.2% of females in the Shire were classified as having a low level of psychological distress, similar to Victorian females (59.7%). However, 78.0% of males in the Shire were classified as having a low level of psychological distress, higher than Victorian males (65.3%). The percentage of males in the Shire classified as having a moderate level of psychological distress (14.4%), was lower than Victorian males (21.5%). Females in the Shire were less likely to be classified as having a high level of psychological distress (4.0%) compared with Victorian females (9.3%).

#### Levels of psychological distress, 2008



For more information please refer to the full report of the 2008 Victorian Population Health Survey at www.health.vic.gov/healthstatus/vphs.htm

- 1. Service Planning, Department of Health (DH).
- 2. ABS (Australian Bureau of Statistics), 2007.
- 3. ABS, 2006 national census.
- 4. LGA estimates are considered to be higher or lower than the Victorian estimate based on statistical significance, determined by comparing the 95% confidence intervals (CI) between estimates. Where the 95% CI of estimates do not overlap there is strong evidence that the estimates are different. Where they overlap, the estimates are deemed to be similar.
- 5. Health Intelligence Unit, DH.

- 6. The LGA estimates are age-adjusted to the 2006 Victorian population.
- The 2008 VPHS survey questions on alcohol consumption captured the risks of alcohol-relatedharm based on the current 2001 Australian Alcohol Guidelines. New guidelines were released in March 2009 and will be reflected in the 2009 VPHS.
- 8. NHMRC (National Health and Medical Research Council) 2001.
- BMI Reference: WHO 2000, Obesity: Preventing and Managing the Global Epidemic, WHO Technical Report Series 894, World Health Organisation (WHO), Geneva.
- 10. The Dietary Guidelines for Australian Adults recommend five serves of vegetables and two serves of fruit daily for adults, aged 19 years and older, to ensure a healthy diet. NHMRC 2003. For persons aged 12 to 18 years, the recommendations are for three serves of vegetables and three serves of fruit.
- 11. The National Physical Activity Guidelines for Australians recommend at least 30 minutes of moderate intensity activity on most, preferably all days in persons aged 19 years and over. DoHAC (Department of Health and Aged Care) 1999, Canberra.

